

Spring 2022-2023 Term: Network: Alaska DEED

Weeks of Instruction:

Norms Reference Data: 2020 Norms 32 (Spring 2023)

**Grouping: Small Group Display:**  None No

Math: Math K-12

State Growth: Math 2-5 AK 2012\_TB-671\_v1 / AK Content Standards: 2012

| Summary   |       |
|---|-------|
| Total Number of Students With Valid Growth Scores | 8,278 |
| Mean RIT Score                                    | 195.9 |
| Standard Deviation                                | 17.0  |
| Network Grade-Level Mean RIT                      | 195.9 |
| Students At or Above Network Grade-Level Mean RIT | 4,194 |
| Grade-Level Mean RIT                              | 201.1 |
| Students At or Above Grade-Level Mean RIT         | 3,128 |

|   | L<br>%ile |                  |        | Avg<br>21-40          | Av<br>%ile | •                     | Hi <i>A</i><br>%ile ( | lvg<br>61-80          | H<br>%ile |      |
|---|-----------|------------------|--------|-----------------------|------------|-----------------------|-----------------------|-----------------------|-----------|------|
| Overall Performance   | count     | %                | count  | %                     | count      | %                     | count                 | %                     | count     | %    |
| State Growth: Math 2-5 AK 2012_TB-671_v1 / AK Content Standards: 2012 | 2,926     | l <sub>35%</sub> | 1.432  | l<br>I <sub>17%</sub> | 1.207      | l<br>I <sub>15%</sub> | 1,243                 | l<br>l <sub>15%</sub> | 1,470     | 18%  |
|   | 2,320     |                  | 1, 102 | I,                    | 1,207      | .5%                   | ',==0                 |                       | ',''      | .570 |

| Mean RIT<br>Score    | Std Dev |
|----------------------|---------|
| (+/- Smp Err)        |         |
| 196- <b>196</b> -196 | 17.0    |

| Instructional Area RIT Range      |       |                 |       |            |       |            |       |            |       |                 |
|-----------------------------------|-------|-----------------|-------|------------|-------|------------|-------|------------|-------|-----------------|
| Operations and Algebraic Thinking | 3,106 | l<br>I 38%<br>I | 1,327 | l 16%<br>l | 1,108 | l 13%<br>l | 1,342 | l 16%<br>l | 1,395 | l<br>l 17%<br>l |
| Numbers and Operations            | 2,692 | <br>  33%<br>   | 1,697 | 21%        | 1,178 | l 14%      | 922   | l 11%      | 1,789 | <br>  22%<br>   |
| Measurement and Data              | 2,676 | l<br>  32%<br>  | 1,578 | l 19%<br>l | 1,367 | l 17%<br>l | 1,244 | l 15%      | 1,413 | <br>  17%<br>   |
| Geometry                          | 2,743 | l 33%<br>l      | 1,579 | l 19%      | 1,387 | l 17%      | 1,282 | l 15%      | 1,287 | <br>  16%<br>   |

| 195- <b>195</b> -195 | 18.6 |
|----------------------|------|
| 197- <b>197</b> -197 | 20.4 |
| 197- <b>197</b> -197 | 16.9 |
| 195- <b>195</b> -195 | 18.5 |

# **Explanatory Notes**

Due to statistical unreliability, summary data for groups of less than 10 are not shown.



Term: Spring 2022-2023 Network: Alaska DEED Norms Reference Data: 2020 Norms
Weeks of Instruction: 32 (Spring 2023)

Grouping: None Small Group Display: No

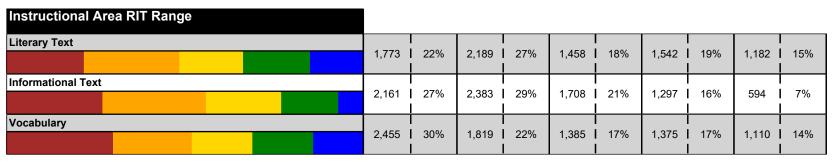
# Language Arts: Reading

State Growth: Reading 2-5 AK 2012 V2\_TB-664\_v1 / AK Content Standards: 2012

| Summary   |       |
|---|-------|
| Total Number of Students With Valid Growth Scores | 8,144 |
| Mean RIT Score                                    | 192.9 |
| Standard Deviation                                | 13.1  |
| Network Grade-Level Mean RIT                      | 192.8 |
| Students At or Above Network Grade-Level Mean RIT | 3,936 |
| Grade-Level Mean RIT                              | 197.1 |
| Students At or Above Grade-Level Mean RIT         | 3,009 |

|   | L<br>%ile |                     |       | Avg<br>21-40          | Av<br>%ile |                      | Hi <i>A</i><br>%ile ( | lvg<br>61-80          | H<br>%ile |      |
|---|-----------|---------------------|-------|-----------------------|------------|----------------------|-----------------------|-----------------------|-----------|------|
| Overall Performance   | count     | %                   | count | %                     | count      | %                    | count                 | %                     | count     | %    |
| State Growth: Reading 2-5 AK 2012 V2_TB-664_v1 / AK Content Standards: 2012 | 2,284     | l<br><sub>28%</sub> | 2.005 | l<br>I <sub>25%</sub> | 1.484      | l<br>1 <sub>8%</sub> | 1.557                 | l<br>1 <sub>19%</sub> | 814       | 10%  |
|   | 2,204     | 2070                | 2,000 | 1                     | 1,404      |                      | 1,007                 |                       |           | 1070 |

| Mean RIT<br>Score    | Std Dev |
|----------------------|---------|
| (+/- Smp Err)        |         |
| 193 <b>-193</b> -193 | 13.1    |



| 195- <b>195</b> -195 | 14.7 |
|----------------------|------|
| 191- <b>191</b> -191 | 13.7 |
| 192- <b>192</b> -193 | 16.6 |

# **Explanatory Notes**

Due to statistical unreliability, summary data for groups of less than 10 are not shown.



Term: Spring 2022-2023 Network: Alaska DEED Norms Reference Data: 2020 Norms
Weeks of Instruction: 32 (Spring 2023)

Grouping: None Small Group Display: No

Language Arts: Language Usage

State Growth: Language 2-12 AK 2012\_TB-664\_v1 / AK Content Standards: 2012

| Summary   |       |
|---|-------|
| Total Number of Students With Valid Growth Scores | 7,835 |
| Mean RIT Score                                    | 192.7 |
| Standard Deviation                                | 13.0  |
| Network Grade-Level Mean RIT                      | 192.7 |
| Students At or Above Network Grade-Level Mean RIT | 3,888 |
| Grade-Level Mean RIT                              | 198.3 |
| Students At or Above Grade-Level Mean RIT         | 2,662 |

| Etademe / te et / te et etade Eevel inican i iti                           | J     |                               |       |                            |       |                     |       |                 |       |    |
|--|-------|-------------------------------|-------|----------------------------|-------|---------------------|-------|-----------------|-------|----|
|  |       | Lo LoAvg %ile < 21 %ile 21-40 |       | Avg<br>%ile 41-60          |       | HiAvg<br>%ile 61-80 |       | Hi<br>%ile > 80 |       |    |
| Overall Performance  | count | %                             | count | %                          | count | %                   | count | %               | count | %  |
| State Growth: Language 2-12 AK 2012_TB-664_v1 / AK Content Standards: 2012 | 2,593 | 33%                           | 1,735 | l<br>I <sub>22%</sub><br>I | 1,488 | l<br>19%            | 1,316 | 17%             | 703   | 9% |

| Mean RIT<br>Score    | Std Dev |
|----------------------|---------|
| (+/- Smp Err)        |         |
| 193 <b>-193</b> -193 | 13.0    |

| Instructional Area RIT Range                       |        |      |       |            |       |            |       |         |       |            |
|--|--------|------|-------|------------|-------|------------|-------|---------|-------|------------|
| Writing: Plan, Organize, Develop, Revise, Research | 0.440  | 070/ | 0.050 | J 200/     | 4.074 | L 040/     | 4 044 | 100/    | 554   | 70/        |
|  | 2,113  | 27%  | 2,259 | l 29%<br>l | 1,671 | l 21%<br>l | 1,241 | l 16%   | 551   | 7%<br>     |
| Language: Understand, Edit for Grammar, Usage      | 0 == 4 | 0=0/ |       | 100/       | 4 000 | 1=0/       | 4 000 | 4=04    |       | 1.40/      |
|  | 2,754  | 35%  | 1,375 | 18%<br>    | 1,333 | 17%<br>    | 1,309 | 17%<br> | 1,064 | l 14%      |
| Language: Understand, Edit Mechanics               |        | /    |       |            |       |            |       |         |       |            |
|  | 2,520  | 32%  | 1,575 | 20%<br>    | 1,437 | l 18%<br>l | 1,386 | 18%<br> | 917   | l 12%<br>l |

| 193- <b>193</b> -193 | 12.8 |
|----------------------|------|
| 193- <b>193</b> -193 | 16.5 |
| 192 <b>-193</b> -193 | 16.4 |

### **Explanatory Notes**

Custom Grade Report

Due to statistical unreliability, summary data for groups of less than 10 are not shown.



Spring 2022-2023 Term: Network: Alaska DEED

Weeks of Instruction:

**Small Group Display:** 

Norms Reference Data: 2020 Norms 32 (Spring 2023)

**Grouping:** 

None No

Math: Math K-12

State Growth: Math 2-5 AK 2012\_TB-672\_v1 / AK Content Standards: 2012

| Summary   |       |
|---|-------|
| Total Number of Students With Valid Growth Scores | 8,235 |
| Mean RIT Score                                    | 205.8 |
| Standard Deviation                                | 17.0  |
| Network Grade-Level Mean RIT                      | 205.8 |
| Students At or Above Network Grade-Level Mean RIT | 3,982 |
| Grade-Level Mean RIT                              | 210.5 |
| Students At or Above Grade-Level Mean RIT         | 3,199 |

|   | L<br>%ile |                  |        | Avg<br>21-40          | Av<br>%ile | •                     | Hi <i>A</i><br>%ile ( | Avg<br>61-80          | H<br>%ile |      |
|---|-----------|------------------|--------|-----------------------|------------|-----------------------|-----------------------|-----------------------|-----------|------|
| Overall Performance   | count     | %                | count  | %                     | count      | %                     | count                 | %                     | count     | %    |
| State Growth: Math 2-5 AK 2012_TB-672_v1 / AK Content Standards: 2012 | 2,608     | l <sub>32%</sub> | 1.711  | l<br>I <sub>21%</sub> | 1,303      | l<br>1 <sub>16%</sub> | 1,277                 | l<br>I <sub>16%</sub> | 1,336     | 16%  |
|   | 2,000     | 0270             | ',,' ' | 21/0                  | 1,000      |                       | 1,277                 | 1070                  | 1,000     | 1070 |

| Mean RIT<br>Score    | Std Dev |
|----------------------|---------|
| (+/- Smp Err)        |         |
| 206 <b>-206</b> -206 | 17.0    |

| Instructional Area RIT Range      |       |               |       |                 |       |               |       |            |       |            |
|-----------------------------------|-------|---------------|-------|-----------------|-------|---------------|-------|------------|-------|------------|
| Operations and Algebraic Thinking | 2,609 | 32%           | 1,478 | l 18%           | 1,343 | l 16%         | 1,459 | 18%        | 1,346 | l 16%      |
| Numbers and Operations            |       |               |       |                 |       |               | ·     |            |       |            |
| Numbers and Operations            | 2,513 | 31%           | 1,916 | 23%             | 1,371 | 17%<br>       | 1,254 | 15%        | 1,181 | 14%        |
| Measurement and Data              | 2,672 | <br>  32%<br> | 1,544 | l<br>l 19%<br>l | 1,252 | <br>  15%<br> | 1,320 | l 16%<br>l | 1,447 | l 18%<br>l |
| Geometry                          | 2,791 | 34%           | 1,682 | 20%             | 1,176 | <br>  14%<br> | 1,073 | l 13%      | 1,513 | l 18%<br>l |

| 205- <b>205</b> -205 | 19.0 |
|----------------------|------|
| 206- <b>206</b> -206 | 16.5 |
| 206- <b>206</b> -206 | 19.3 |
| 206- <b>206</b> -206 | 19.3 |

### **Explanatory Notes**

Due to statistical unreliability, summary data for groups of less than 10 are not shown.



Spring 2022-2023 Term: Network: Alaska DEED

Weeks of Instruction:

Norms Reference Data: 2020 Norms 32 (Spring 2023)

None **Grouping: Small Group Display:** No

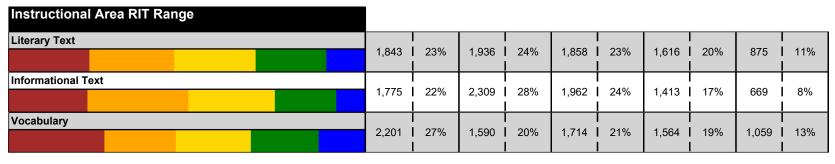
# Language Arts: Reading

State Growth: Reading 2-5 AK 2012 V2 TB-665 v1 / AK Content Standards: 2012

| Summary   |       |
|---|-------|
| Total Number of Students With Valid Growth Scores | 8,128 |
| Mean RIT Score                                    | 201.0 |
| Standard Deviation                                | 13.0  |
| Network Grade-Level Mean RIT                      | 200.9 |
| Students At or Above Network Grade-Level Mean RIT | 4,214 |
| Grade-Level Mean RIT                              | 204.8 |
| Students At or Above Grade-Level Mean RIT         | 3,258 |

|   |       |      | LoAvg Avg<br>%ile 21-40 %ile 41-60 |                       | HiAvg<br>%ile 61-80 |                  | Hi<br>%ile > 80 |                  |        |     |
|---|-------|------|------------------------------------|-----------------------|---------------------|------------------|-----------------|------------------|--------|-----|
| Overall Performance   | count | %    | count                              | %                     | count               | %                | count           | %                | count  | %   |
| State Growth: Reading 2-5 AK 2012 V2_TB-665_v1 / AK Content Standards: 2012 | 1,936 | 24%  | 1.978                              | l<br>I <sub>24%</sub> | 1.937               | l <sub>24%</sub> | 1,536           | l <sub>19%</sub> | 741    | 9%  |
|   | 1,000 | 2470 | 1,070                              | 2470                  | 1,007               | 2470             | 1,000           | 1070             | , -, . | 070 |

| Mean RIT<br>Score    | Std Dev |
|----------------------|---------|
| (+/- Smp Err)        |         |
| 201 <b>-201</b> -201 | 13.0    |



| 201 <b>-202</b> -202 | 14.6 |
|----------------------|------|
| 201- <b>201</b> -201 | 13.3 |
| 201- <b>201</b> -201 | 16.7 |

### **Explanatory Notes**

Custom Grade Report

Due to statistical unreliability, summary data for groups of less than 10 are not shown.



Spring 2022-2023 Term: Network: Alaska DEED

Weeks of Instruction:

Norms Reference Data: 2020 Norms

32 (Spring 2023)

None **Grouping: Small Group Display:** No

# Language Arts: Language Usage

State Growth: Language 2-12 AK 2012\_TB-665\_v1 / AK Content Standards: 2012

| Summary   |       |
|---|-------|
| Total Number of Students With Valid Growth Scores | 8,032 |
| Mean RIT Score                                    | 200.1 |
| Standard Deviation                                | 12.9  |
| Network Grade-Level Mean RIT                      | 200.1 |
| Students At or Above Network Grade-Level Mean RIT | 3,952 |
| Grade-Level Mean RIT                              | 205.0 |
| Students At or Above Grade-Level Mean RIT         | 3,097 |

|   | Lo<br>%ile < 21 |                  | LoAvg<br>%ile 21-40 |                       | Avg<br>%ile 41-60 |                  | HiAvg<br>%ile 61-80 |                       | Hi<br>%ile > 80 |                 |
|---|-----------------|------------------|---------------------|-----------------------|-------------------|------------------|---------------------|-----------------------|-----------------|-----------------|
| Overall Performance   | count           | %                | count               | %                     | count             | %                | count               | %                     | count           | %               |
| State Growth: Language 2-12 AK 2012_TB-665_v1 / AK Content<br>Standards: 2012 |                 | l <sub>30%</sub> | 1,867               | l<br>I <sub>23%</sub> | 1,509             | l <sub>19%</sub> | 1,532               | l<br>I <sub>19%</sub> | 730             | l <sub>9%</sub> |
|   | 2,394           | ]                | 1,507               | 1                     | 1,500             | I .570           | 1,502               | 1                     | , 50            | 0,0             |

| Mean RIT<br>Score    | Std Dev |
|----------------------|---------|
| (+/- Smp Err)        |         |
| 200 <b>-200</b> -200 | 12.9    |

| Instructional Area RIT Range                       |       |         |       |         |       |            |             |      |       |            |
|--|-------|---------|-------|---------|-------|------------|-------------|------|-------|------------|
| Writing: Plan, Organize, Develop, Revise, Research | 0.000 | 000/    | 0.4=0 | 0=0/    |       |            | 4.040       | 1001 |       | -01        |
|  | 2,336 | 29%<br> | 2,173 | 27%<br> | 1,645 | l 20%<br>l | 1,312       | 16%  | 566   | 7%<br>     |
| Language: Understand, Edit for Grammar, Usage      |       |         |       |         |       |            |             |      |       |            |
|  | 2,375 | 30%<br> | 1,604 | 20%<br> | 1,573 | 20%<br>    | 1,570       | 20%  | 910   | l 11%<br>l |
| Language: Understand, Edit Mechanics               |       |         |       |         |       |            |             |      |       |            |
|  | 2,438 | 30%<br> | 1,650 | 21%<br> | 1,374 | 17%<br>    | 1,373  <br> | 17%  | 1,197 | l 15%      |

| 200 <b>-200</b> -200 | 12.5 |
|----------------------|------|
| 200- <b>200</b> -200 | 15.6 |
| 201- <b>201</b> -201 | 16.9 |

### **Explanatory Notes**

Due to statistical unreliability, summary data for groups of less than 10 are not shown.



Spring 2022-2023 Term: Network: Alaska DEED

Weeks of Instruction:

Norms Reference Data: 2020 Norms 32 (Spring 2023)

None **Grouping: Small Group Display:** No

Math: Math K-12

State Growth: Math 2-5 AK 2012\_TB-673\_v1 / AK Content Standards: 2012

| Summary   |       |
|---|-------|
| Total Number of Students With Valid Growth Scores | 8,267 |
| Mean RIT Score                                    | 213.2 |
| Standard Deviation                                | 17.5  |
| Network Grade-Level Mean RIT                      | 213.2 |
| Students At or Above Network Grade-Level Mean RIT | 3,919 |
| Grade-Level Mean RIT                              | 218.7 |
| Students At or Above Grade-Level Mean RIT         | 3,112 |

|   | Lo<br>%ile < 21 |     | LoAvg<br>%ile 21-40 |                           | Avg<br>%ile 41-60 |     | HiAvg<br>%ile 61-80 |                           | Hi<br>%ile > 80 |     |
|---|-----------------|-----|---------------------|---------------------------|-------------------|-----|---------------------|---------------------------|-----------------|-----|
| Overall Performance   | count           | %   | count               | %                         | count             | %   | count               | %                         | count           | %   |
| State Growth: Math 2-5 AK 2012_TB-673_v1 / AK Content Standards: 2012 | 2,642           | 32% | 1,775               | l<br>  <sub>21%</sub><br> | 1,418             | 17% | 1,183               | l<br>  <sub>14%</sub><br> | 1,249           | 15% |

| Mean RIT<br>Score    | Std Dev |
|----------------------|---------|
| (+/- Smp Err)        |         |
| 213 <b>-213-</b> 213 | 17.5    |

| Instructional Area RIT Range      |       |       |       |       |       |                |       |              |       |            |
|-----------------------------------|-------|-------|-------|-------|-------|----------------|-------|--------------|-------|------------|
| Operations and Algebraic Thinking | 2,766 | l 33% | 1,661 | l 20% | 1,676 | l 20%          | 1,192 | l 14%        | 972   | l 12%      |
| Numbers and Operations            | 2,624 | 32%   | 1,934 | 23%   | 1,326 | l 16%          | 1,176 | 14%          | 1,207 | 15%        |
| Measurement and Data              | 2,393 | l 29% | 1,631 | 20%   | 1,198 | l 14%<br>l     | 1,463 | l 18%        | 1,582 | l 19%<br>l |
| Geometry                          | 3,402 | l 41% | 1,645 | 20%   | 707   | l<br>I 9%<br>I | 760   | <br>  9%<br> | 1,753 | l 21%<br>l |

| 211- <b>211</b> -211 | 19.7 |
|----------------------|------|
| 213- <b>213</b> -214 | 17.3 |
| 216- <b>216</b> -216 | 19.1 |
| 212- <b>212</b> -212 | 20.6 |

# **Explanatory Notes**

Due to statistical unreliability, summary data for groups of less than 10 are not shown.



Term: Spring 2022-2023 Network: Alaska DEED

Norms Reference Data: 2020 Norms Weeks of Instruction:

32 (Spring 2023)

None **Grouping: Small Group Display:** No

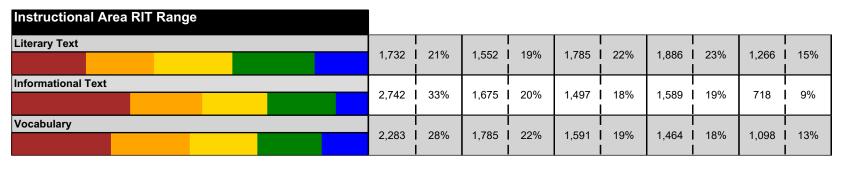
# Language Arts: Reading

State Growth: Reading 2-5 AK 2012 V2\_TB-666\_v1 / AK Content Standards: 2012

| Summary   |       |
|---|-------|
| Total Number of Students With Valid Growth Scores | 8,221 |
| Mean RIT Score                                    | 207.0 |
| Standard Deviation                                | 13.8  |
| Network Grade-Level Mean RIT                      | 206.9 |
| Students At or Above Network Grade-Level Mean RIT | 4,349 |
| Grade-Level Mean RIT                              | 211.0 |
| Students At or Above Grade-Level Mean RIT         | 3,560 |

|   | Lo<br>%ile < 21 |                       | LoAvg<br>%ile 21-40 |                       | Avg<br>%ile 41-60 |                       | HiAvg<br>%ile 61-80 |                     | Hi<br>%ile > 80 |      |
|---|-----------------|-----------------------|---------------------|-----------------------|-------------------|-----------------------|---------------------|---------------------|-----------------|------|
| Overall Performance   | count           | %                     | count               | %                     | count             | %                     | count               | %                   | count           | %    |
| State Growth: Reading 2-5 AK 2012 V2_TB-666_v1 / AK Content Standards: 2012 |                 | I<br>I <sub>27%</sub> | 1.790               | l<br>I <sub>22%</sub> | 1.632             | l<br>I <sub>20%</sub> | 1,788               | l<br><sub>22%</sub> | 822             | 10%  |
|   | 2,189           | I - 70                | 1,700               | l /°                  | 1,302             | I -570                | 1,700               |                     | 022             | .570 |

| Mean RIT<br>Score    | Std Dev |
|----------------------|---------|
| (+/- Smp Err)        |         |
| 207 <b>-207</b> -207 | 13.8    |



| 210 <b>-210</b> -210 | 15.3 |
|----------------------|------|
| 205- <b>205</b> -205 | 15.1 |
| 207- <b>207</b> -207 | 16.9 |

# **Explanatory Notes**

Due to statistical unreliability, summary data for groups of less than 10 are not shown.



Spring 2022-2023 Term:

Network: Alaska DEED

Norms Reference Data: 2020 Norms Weeks of Instruction:

32 (Spring 2023)

None **Grouping: Small Group Display:** No

# Language Arts: Language Usage

State Growth: Language 2-12 AK 2012\_TB-666\_v1 / AK Content Standards: 2012

| Summary   |       |
|---|-------|
| Total Number of Students With Valid Growth Scores | 8,053 |
| Mean RIT Score                                    | 204.8 |
| Standard Deviation                                | 13.1  |
| Network Grade-Level Mean RIT                      | 204.8 |
| Students At or Above Network Grade-Level Mean RIT | 4,121 |
| Grade-Level Mean RIT                              | 210.2 |
| Students At or Above Grade-Level Mean RIT         | 2,725 |

|  |       |                  | LoAvg Avg<br>%ile 21-40 %ile 41-60 |                       | HiAvg<br>%ile 61-80 |                       | Hi<br>%ile > 80 |                       |       |     |
|--|-------|------------------|------------------------------------|-----------------------|---------------------|-----------------------|-----------------|-----------------------|-------|-----|
| Overall Performance  | count | %                | count                              | %                     | count               | %                     | count           | %                     | count | %   |
| State Growth: Language 2-12 AK 2012_TB-666_v1 / AK Content Standards: 2012 | 2,677 | l <sub>33%</sub> | 1.747                              | l<br>I <sub>22%</sub> | 1.457               | l<br>I <sub>18%</sub> | 1,426           | l<br>l <sub>18%</sub> | 746   | 9%  |
|  | 2,377 |                  | 1,,, 4,                            | /0                    | 1, 101              | 1570                  | 1,720           |                       | ' '   | 070 |

| Mean RIT<br>Score    | Std Dev |
|----------------------|---------|
| (+/- Smp Err)        |         |
| 205 <b>-205</b> -205 | 13.1    |

| Instructional Area RIT Range                       |       |               |       |     |       |            |       |            |       |                |
|--|-------|---------------|-------|-----|-------|------------|-------|------------|-------|----------------|
| Writing: Plan, Organize, Develop, Revise, Research | 2,986 | <br>  37%<br> | 2,005 | 25% | 1,330 | l 17%<br>l | 1,074 | l 13%<br>l | 657   | l<br>l 8%<br>l |
| Language: Understand, Edit for Grammar, Usage      | 2,397 | 30%           | 1,839 | 23% | 1,549 | l 19%<br>l | 1,251 | l 16%      | 1,017 | <br>  13%<br>  |
| Language: Understand, Edit Mechanics               | 2,381 | l 30%<br>l    | 1,577 | 20% | 1,495 | l 19%<br>l | 1,414 | l 18%      | 1,186 | <br>  15%<br>  |

| 202 <b>-202</b> -203 | 14.2 |
|----------------------|------|
| 206- <b>206</b> -206 | 15.6 |
| 206- <b>206</b> -206 | 16.2 |

### **Explanatory Notes**

Due to statistical unreliability, summary data for groups of less than 10 are not shown.



Spring 2022-2023 Term: Network: Alaska DEED

Weeks of Instruction:

Norms Reference Data: 2020 Norms 32 (Spring 2023)

None **Grouping: Small Group Display:** No

Math: Math K-12

State Growth: Math 6+ AK 2012\_TB-674\_v1 / AK Content Standards: 2012

| Summary   |       |
|---|-------|
| Total Number of Students With Valid Growth Scores | 7,982 |
| Mean RIT Score                                    | 217.3 |
| Standard Deviation                                | 16.2  |
| Network Grade-Level Mean RIT                      | 217.3 |
| Students At or Above Network Grade-Level Mean RIT | 3,743 |
| Grade-Level Mean RIT                              | 222.9 |
| Students At or Above Grade-Level Mean RIT         | 2,867 |

|  | Lo LoAvg Avg<br>%ile < 21 %ile 21-40 %ile 41-60 |     | HiAvg<br>%ile 61-80 |                       | Hi<br>%ile > 80 |                       |       |                       |       |     |
|--|---|-----|---------------------|-----------------------|-----------------|-----------------------|-------|-----------------------|-------|-----|
| Overall Performance  | count   | %   | count               | %                     | count           | %                     | count | %                     | count | %   |
| State Growth: Math 6+ AK 2012_TB-674_v1 / AK Content Standards: 2012 | 2,456   | 31% | 1.865               | l<br>1 <sub>23%</sub> | 1.498           | l<br>l <sub>19%</sub> | 1,161 | l<br>1 <sub>15%</sub> | 1,002 | 13% |
|  |   |     | ',555               |                       | .,              |                       | .,    |                       | .,002 |     |

| Mean RIT<br>Score    | Std Dev |
|----------------------|---------|
| (+/- Smp Err)        |         |
| 217 <b>-217-</b> 218 | 16.2    |

| Instructional Area RIT Range        |       |                 |       |               |       |               |       |                 |       |                 |
|-------------------------------------|-------|-----------------|-------|---------------|-------|---------------|-------|-----------------|-------|-----------------|
| Operations and Algebraic Thinking   | 2,475 | l<br>l 31%<br>l | 1,959 | l 25%         | 1,409 | <br>  18%<br> | 1,183 | l<br>l 15%<br>l | 956   | l<br>l 12%<br>l |
| The Real and Complex Number Systems | 2,483 | l 31%<br>I      | 1,516 | 19%           | 1,202 | <br>  15%<br> | 1,520 | l 19%<br>I      | 1,261 | l 16%<br>I      |
| Geometry                            | 1,713 | l 21%<br>l      | 2,389 | l 30%         | 1,676 | <br>  21%<br> | 976   | l<br>l 12%<br>l | 1,228 | <br>  15%<br>   |
| Statistics and Probability          | 2,943 | l<br>l 37%<br>l | 1,896 | <br>  24%<br> | 1,401 | <br>  18%<br> | 1,083 | l<br>l 14%<br>l | 659   | l<br>l 8%<br>l  |

| 217- <b>217</b> -217 | 16.3 |
|----------------------|------|
| 218- <b>218</b> -218 | 19.8 |
| 220 <b>-220</b> -220 | 18.2 |
| 213- <b>214</b> -214 | 17.4 |

## **Explanatory Notes**

Due to statistical unreliability, summary data for groups of less than 10 are not shown.



Spring 2022-2023 Term: Network: Alaska DEED

Norms Reference Data: 2020 Norms Weeks of Instruction:

32 (Spring 2023)

None **Grouping: Small Group Display:** No

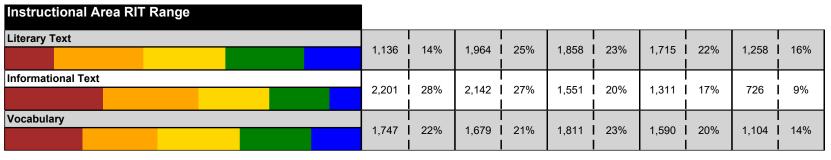
Language Arts: Reading

State Growth: Reading 6+ AK 2012 V2\_TB-667\_v1 / AK Content Standards: 2012

| Summary   |       |
|---|-------|
| Total Number of Students With Valid Growth Scores | 7,931 |
| Mean RIT Score                                    | 213.1 |
| Standard Deviation                                | 12.9  |
| Network Grade-Level Mean RIT                      | 213.1 |
| Students At or Above Network Grade-Level Mean RIT | 3,869 |
| Grade-Level Mean RIT                              | 215.4 |
| Students At or Above Grade-Level Mean RIT         | 3,375 |

|  | Lo<br>%ile < 21 |     | LoAvg<br>%ile 21-40 |                           | Avg<br>%ile 41-60 |     | HiAvg<br>%ile 61-80 |                           | Hi<br>%ile > 80 |     |
|--|-----------------|-----|---------------------|---------------------------|-------------------|-----|---------------------|---------------------------|-----------------|-----|
| Overall Performance  | count           | %   | count               | %                         | count             | %   | count               | %                         | count           | %   |
| State Growth: Reading 6+ AK 2012 V2_TB-667_v1 / AK Content Standards: 2012 | 1,634           | 21% | 1,914               | l<br>  <sub>24%</sub><br> | 1,922             | 24% | 1,540               | l<br>  <sub>19%</sub><br> | 921             | 12% |

| Mean RIT<br>Score    | Std Dev |
|----------------------|---------|
| (+/- Smp Err)        |         |
| 213 <b>-213</b> -213 | 12.9    |



| 215- <b>216</b> -216 | 14.3 |
|----------------------|------|
| 210- <b>210</b> -211 | 14.0 |
| 213 <b>-213</b> -214 | 16.0 |

### **Explanatory Notes**

Due to statistical unreliability, summary data for groups of less than 10 are not shown.



Spring 2022-2023 Term:

Network: Alaska DEED

Norms Reference Data: 2020 Norms

Weeks of Instruction:

32 (Spring 2023)

None **Grouping: Small Group Display:** No

# Language Arts: Language Usage

State Growth: Language 2-12 AK 2012\_TB-667\_v1 / AK Content Standards: 2012

| Summary   |       |
|---|-------|
| Total Number of Students With Valid Growth Scores | 7,884 |
| Mean RIT Score                                    | 209.1 |
| Standard Deviation                                | 12.4  |
| Network Grade-Level Mean RIT                      | 209.1 |
| Students At or Above Network Grade-Level Mean RIT | 3,829 |
| Grade-Level Mean RIT                              | 214.2 |
| Students At or Above Grade-Level Mean RIT         | 2,686 |

|  | L<br>%ile | o<br>< 21 |       | Avg<br>21-40     | Av<br>%ile | vg<br>41-60      | Hi <i>A</i><br>%ile ( |     | H<br>%ile |    |
|--|-----------|-----------|-------|------------------|------------|------------------|-----------------------|-----|-----------|----|
| Overall Performance  | count     | %         | count | %                | count      | %                | count                 | %   | count     | %  |
| State Growth: Language 2-12 AK 2012_TB-667_v1 / AK Content Standards: 2012 | 2.429     | 31%       | 1,839 | l <sub>23%</sub> | 1,563      | l <sub>20%</sub> | 1.413                 | 18% | 640       | 8% |
|  | 2, 120    | 0170      | 1,000 | 1                | 1,000      | 1                | ','''                 |     | 0.0       |    |

| Mean RIT<br>Score    | Std Dev |
|----------------------|---------|
| (+/- Smp Err)        |         |
| 209 <b>-209</b> -209 | 12.4    |

| Instructional Area RIT Range                       |       |       |       |               |       |            |       |       |       |               |
|--|-------|-------|-------|---------------|-------|------------|-------|-------|-------|---------------|
| Writing: Plan, Organize, Develop, Revise, Research | 2,171 | 28%   | 2,314 | 29%           | 1,725 | l 22%<br>l | 1,089 | 14%   | 585   | <br>  7%<br>  |
| Language: Understand, Edit for Grammar, Usage      | 2,596 | 33%   | 1,736 | 22%           | 1,481 | l 19%<br>l | 1,196 | 15%   | 875   | <br>  11%<br> |
| Language: Understand, Edit Mechanics               | 2,271 | l 29% | 1,745 | <br>  22%<br> | 1,505 | l 19%<br>l | 1,240 | l 16% | 1,123 | <br>  14%<br> |

| 209 <b>-209</b> -209 | 12.7 |
|----------------------|------|
| 208- <b>208</b> -209 | 15.5 |
| 210 <b>-210</b> -210 | 16.0 |

## **Explanatory Notes**

Custom Grade Report

Due to statistical unreliability, summary data for groups of less than 10 are not shown.



Term: Spring 2022-2023 Network: Alaska DEED

Weeks of Instruction:

**Small Group Display:** 

Norms Reference Data: 2020 Norms 32 (Spring 2023)

Grouping:

None No

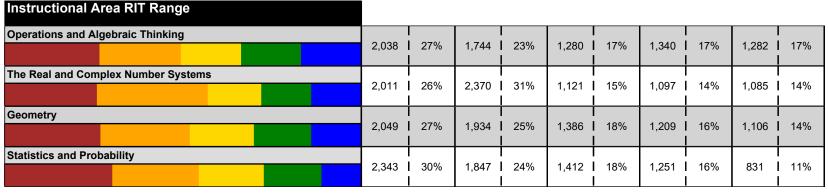
Math: Math K-12

State Growth: Math 6+ AK 2012 TB-675 v1 / AK Content Standards: 2012

| Summary   |       |
|---|-------|
| Total Number of Students With Valid Growth Scores | 7,684 |
| Mean RIT Score                                    | 222.2 |
| Standard Deviation                                | 17.3  |
| Network Grade-Level Mean RIT                      | 222.2 |
| Students At or Above Network Grade-Level Mean RIT | 3,501 |
| Grade-Level Mean RIT                              | 226.7 |
| Students At or Above Grade-Level Mean RIT         | 2,954 |

|  | L<br>%ile | o<br>< 21 | Lo/<br>%ile | Avg<br>21-40 | Av<br>%ile |     |       | lvg<br>61-80 | H<br>%ile | li<br>> 80 |
|--|-----------|-----------|-------------|--------------|------------|-----|-------|--------------|-----------|------------|
| Overall Performance  | count     | %         | count       | %            | count      | %   | count | %            | count     | %          |
| State Growth: Math 6+ AK 2012_TB-675_v1 / AK Content Standards: 2012 | 2,148     | 28%       | 1,950       | 25%          | 1,233      | 16% | 1,289 | 17%          | 1,064     | 14%        |

| Mean RIT<br>Score    | Std Dev |
|----------------------|---------|
| (+/- Smp Err)        |         |
| 222 <b>-222</b> -222 | 17.3    |



| 223- <b>223</b> -224 | 19.5 |
|----------------------|------|
| 222 <b>-222</b> -222 | 17.6 |
| 222 <b>-223</b> -223 | 19.3 |
| 220 <b>-220</b> -220 | 18.5 |

# **Explanatory Notes**

Due to statistical unreliability, summary data for groups of less than 10 are not shown.



Spring 2022-2023 Term:

Network: Alaska DEED

Norms Reference Data: 2020 Norms Weeks of Instruction:

32 (Spring 2023)

None **Grouping: Small Group Display:** No

# Language Arts: Reading

State Growth: Reading 6+ AK 2012 V2\_TB-668\_v1 / AK Content Standards: 2012

| Summary   |       |
|---|-------|
| Total Number of Students With Valid Growth Scores | 7,771 |
| Mean RIT Score                                    | 214.4 |
| Standard Deviation                                | 13.5  |
| Network Grade-Level Mean RIT                      | 214.4 |
| Students At or Above Network Grade-Level Mean RIT | 3,793 |
| Grade-Level Mean RIT                              | 218.4 |
| Students At or Above Grade-Level Mean RIT         | 2,902 |

|  | Lo<br>%ile < 21 |     | LoAvg<br>%ile 21-40 |     | Avg<br>%ile 41-60 |     | HiAvg<br>%ile 61-80 |          | Hi<br>%ile > 80 |     |
|--|-----------------|-----|---------------------|-----|-------------------|-----|---------------------|----------|-----------------|-----|
| Overall Performance  | count           | %   | count               | %   | count             | %   | count               | %        | count           | %   |
| State Growth: Reading 6+ AK 2012 V2_TB-668_v1 / AK Content Standards: 2012 | 1,855           | 24% | 2,123               | 27% | 1,640             | 21% | 1,376               | l<br>18% | 777             | 10% |

| Mean RIT<br>Score    | Std Dev |
|----------------------|---------|
| (+/- Smp Err)        |         |
| 214 <b>-214-</b> 215 | 13.5    |

| Instructional Area RIT Range |       |               |       |               |       |                 |       |            |       |              |
|------------------------------|-------|---------------|-------|---------------|-------|-----------------|-------|------------|-------|--------------|
| Literary Text                | 1,762 | l 23%<br>l    | 2,133 | <br>  27%<br> | 1,632 | l 21%<br>l      | 1,391 | l 18%<br>l | 851   | l 11%        |
| Informational Text           | 1,857 | <br>  24%<br> | 2,367 | <br>  30%<br> | 1,590 | l<br>l 20%<br>l | 1,295 | l 17%      | 661   | <br>  9%<br> |
| Vocabulary                   | 2,049 | l 26%<br>l    | 1,630 | <br>  21%<br> | 1,473 | l 19%<br>l      | 1,451 | l 19%<br>l | 1,168 | l 15%        |

| 215 <b>-215</b> -215 | 14.8 |
|----------------------|------|
| 214- <b>214</b> -214 | 13.5 |
| 215- <b>215</b> -215 | 17.7 |

### **Explanatory Notes**

Due to statistical unreliability, summary data for groups of less than 10 are not shown.



Spring 2022-2023 Term: Network: Alaska DEED

Weeks of Instruction:

**Small Group Display:** 

Norms Reference Data: 2020 Norms 32 (Spring 2023)

No

None **Grouping:** 

Language Arts: Language Usage

State Growth: Language 2-12 AK 2012\_TB-668\_v1 / AK Content Standards: 2012

| Summary   |       |
|---|-------|
| Total Number of Students With Valid Growth Scores | 7,691 |
| Mean RIT Score                                    | 212.5 |
| Standard Deviation                                | 12.9  |
| Network Grade-Level Mean RIT                      | 212.4 |
| Students At or Above Network Grade-Level Mean RIT | 3,717 |
| Grade-Level Mean RIT                              | 216.5 |
| Students At or Above Grade-Level Mean RIT         | 2,876 |

|  | Lo<br>%ile < 21 |                  | LoAvg<br>%ile 21-40 |                  | Avg<br>%ile 41-60 |                  | HiAvg<br>%ile 61-80 |                  | Hi<br>%ile > 80 |                       |
|--|-----------------|------------------|---------------------|------------------|-------------------|------------------|---------------------|------------------|-----------------|-----------------------|
| Overall Performance  | count           | %                | count               | %                | count             | %                | count               | %                | count           | %                     |
| State Growth: Language 2-12 AK 2012_TB-668_v1 / AK Content Standards: 2012 | 2,214           | l <sub>29%</sub> | 1,760               | l <sub>23%</sub> | 1,573             | l <sub>20%</sub> | 1,271               | l <sub>17%</sub> | 873             | l<br>1 <sub>11%</sub> |
|  | _,_ :           |                  | .,                  |                  | 1,010             |                  | ,                   |                  |                 |                       |

| Mean RIT<br>Score    | Std Dev |
|----------------------|---------|
| (+/- Smp Err)        |         |
| 212 <b>-212-</b> 213 | 12.9    |

| Instructional Area RIT Range                       |       |     |       |         |       |            |       |            |       |                          |
|--|-------|-----|-------|---------|-------|------------|-------|------------|-------|--------------------------|
| Writing: Plan, Organize, Develop, Revise, Research |       |     |       |         |       |            |       |            |       |                          |
|  | 1,779 | 23% | 2,333 | 30%<br> | 1,717 | l 22%<br>l | 1,153 | l 15%<br>l | 709   | l 9%<br>l                |
| Language: Understand, Edit for Grammar, Usage      |       |     |       |         |       |            |       |            |       |                          |
|  | 2,461 | 32% | 1,554 | 20%<br> | 1,368 | 18%<br>    | 1,350 | 18%<br>    | 958   | l 12%<br>l               |
| Language: Understand, Edit Mechanics               |       |     |       |         |       |            |       |            |       |                          |
|  | 2,234 | 29% | 1,531 | 20%<br> | 1,230 | l 16%<br>l | 1,340 | 17%<br>    | 1,355 | <b>l</b> 18%<br><b>l</b> |

| 212- <b>213</b> -213 | 12.3 |
|----------------------|------|
| 211- <b>211</b> -211 | 16.4 |
| 213 <b>-214</b> -214 | 16.7 |

### **Explanatory Notes**

Due to statistical unreliability, summary data for groups of less than 10 are not shown.



Term: Spring 2022-2023 Network: Alaska DEED

Norms Reference Data: 2020 Norms Weeks of Instruction:

**Small Group Display:** 

32 (Spring 2023)

No

None **Grouping:** 

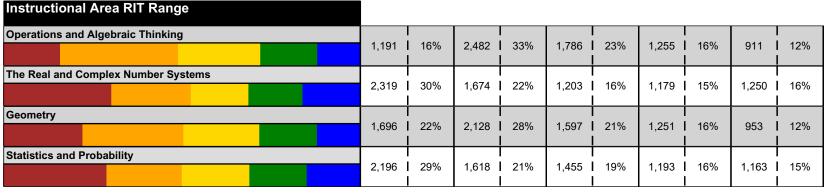
Math: Math K-12

State Growth: Math 6+ AK 2012\_TB-676\_v1 / AK Content Standards: 2012

| Summary   |       |
|---|-------|
| Total Number of Students With Valid Growth Scores | 7,625 |
| Mean RIT Score                                    | 226.3 |
| Standard Deviation                                | 18.0  |
| Network Grade-Level Mean RIT                      | 226.3 |
| Students At or Above Network Grade-Level Mean RIT | 3,586 |
| Grade-Level Mean RIT                              | 230.3 |
| Students At or Above Grade-Level Mean RIT         | 2,948 |

|  | Lo<br>%ile < 21 |      | LoAvg<br>%ile 21-40 |                  | Avg<br>%ile 41-60 |                       | HiAvg<br>%ile 61-80 |                  | Hi<br>%ile > 80 |                      |
|--|-----------------|------|---------------------|------------------|-------------------|-----------------------|---------------------|------------------|-----------------|----------------------|
| Overall Performance  | count           | %    | count               | %                | count             | %                     | count               | %                | count           | %                    |
| State Growth: Math 6+ AK 2012_TB-676_v1 / AK Content Standards: 2012 |                 | 26%  | 1.882               | l <sub>25%</sub> | 1.426             | l<br>1 <sub>19%</sub> | 1,316               | l <sub>17%</sub> | 1,020           | l<br>1 <sub>3%</sub> |
|  | 1,981           | 2070 | 1,002               | I 20%            | 1,420             |                       | 1,010               | I '''            | 1,020           | 1070                 |

| Mean RIT<br>Score    | Std Dev |
|----------------------|---------|
| (+/- Smp Err)        |         |
| 226 <b>-226</b> -227 | 18.0    |



| 228 <b>-228</b> -228 | 15.7 |
|----------------------|------|
| 225- <b>225</b> -225 | 22.1 |
| 227 <b>-227</b> -227 | 18.5 |
| 225- <b>225-</b> 226 | 21.0 |

# **Explanatory Notes**

Due to statistical unreliability, summary data for groups of less than 10 are not shown.



Spring 2022-2023 Term: Network: Alaska DEED

Weeks of Instruction:

**Small Group Display:** 

Norms Reference Data: 2020 Norms 32 (Spring 2023)

**Grouping:** 

None No

# Language Arts: Reading

State Growth: Reading 6+ AK 2012 V2\_TB-669\_v1 / AK Content Standards: 2012

| Summary   |       |
|---|-------|
| Total Number of Students With Valid Growth Scores | 7,641 |
| Mean RIT Score                                    | 218.1 |
| Standard Deviation                                | 12.9  |
| Network Grade-Level Mean RIT                      | 218.0 |
| Students At or Above Network Grade-Level Mean RIT | 3,856 |
| Grade-Level Mean RIT                              | 221.7 |
| Students At or Above Grade-Level Mean RIT         | 2,974 |

|  | L<br>%ile | o<br>< 21        | -     | Avg<br>21-40          |       | vg<br>41-60           | Hi <i>A</i><br>%ile ( |                  | F<br>%ile | li<br>> 80      |
|--|-----------|------------------|-------|-----------------------|-------|-----------------------|-----------------------|------------------|-----------|-----------------|
| Overall Performance  | count     | %                | count | %                     | count | %                     | count                 | %                | count     | %               |
| State Growth: Reading 6+ AK 2012 V2_TB-669_v1 / AK Content Standards: 2012 | 1,727     | l <sub>23%</sub> | 2,058 | l<br>I <sub>27%</sub> | 1.694 | l<br>I <sub>22%</sub> | 1,444                 | l <sub>19%</sub> | 718       | l <sub>9%</sub> |
|  | 1,,,2,    |                  | 2,000 | l                     | 1,001 | l / ·                 | ','''                 |                  | , , ,     |                 |

| Mean RIT<br>Score    | Std Dev |
|----------------------|---------|
| (+/- Smp Err)        |         |
| 218- <b>218</b> -218 | 12.9    |

| Instructional Area RIT Range |       |      |       |       |       |            |       |         |       |            |
|------------------------------|-------|------|-------|-------|-------|------------|-------|---------|-------|------------|
| Literary Text                | 4.075 | 100/ | 0.000 | 0.40/ | 4 005 | 0.40/      | 4 000 | 040/    | 700   | 00/        |
|                              | 1,375 | 18%  | 2,339 | 31%   | 1,625 | 21%<br>    | 1,600 | 21%<br> | 700   | 9%<br>     |
| Informational Text           | 4 000 |      |       | 0=01  |       |            |       |         |       | 100/       |
|                              | 1,969 | 26%  | 2,030 | 27%   | 1,745 | 23%<br>    | 1,159 | 15%<br> | 738   | l 10%      |
| Vocabulary                   |       | /    |       | /     |       |            |       |         |       |            |
|                              | 1,874 | 25%  | 1,731 | 23%   | 1,528 | l 20%<br>l | 1,406 | l 18%   | 1,102 | l 14%<br>l |

| 218- <b>219</b> -219 | 13.5 |
|----------------------|------|
| 216- <b>217</b> -217 | 15.3 |
| 219 <b>-219</b> -219 | 16.3 |

### **Explanatory Notes**

Due to statistical unreliability, summary data for groups of less than 10 are not shown.



Spring 2022-2023 Term: Network: Alaska DEED

Weeks of Instruction:

Norms Reference Data: 2020 Norms 32 (Spring 2023)

None **Grouping: Small Group Display:** No

Language Arts: Language Usage

State Growth: Language 2-12 AK 2012\_TB-669\_v1 / AK Content Standards: 2012

| Summary   |       |
|---|-------|
| Total Number of Students With Valid Growth Scores | 7,614 |
| Mean RIT Score                                    | 215.3 |
| Standard Deviation                                | 12.4  |
| Network Grade-Level Mean RIT                      | 215.3 |
| Students At or Above Network Grade-Level Mean RIT | 3,772 |
| Grade-Level Mean RIT                              | 218.7 |
| Students At or Above Grade-Level Mean RIT         | 3,091 |

|  | L<br>%ile | o<br>< 21        | Lo/<br>%ile | Avg<br>21-40          |   | vg<br>41-60      |       | lvg<br>61-80     | H<br>%ile | li<br>> 80           |
|--|-----------|------------------|-------------|-----------------------|---|------------------|-------|------------------|-----------|----------------------|
| Overall Performance  | count     | %                | count       | %                     | count                                   | %                | count | %                | count     | %                    |
| State Growth: Language 2-12 AK 2012_TB-669_v1 / AK Content Standards: 2012 | 2,006     | l <sub>26%</sub> | 1.739       | l<br>I <sub>23%</sub> | 1.614                                   | l <sub>21%</sub> | 1,499 | l <sub>20%</sub> | 756       | l<br>1 <sub>0%</sub> |
|  | _,        |                  | 1,100       |                       | ,,,,,,,,,,,,,,,,,,,,,,,,,,,,,,,,,,,,,,, |                  | 1,100 |                  |           |                      |

| Mean RIT<br>Score    | Std Dev |
|----------------------|---------|
| (+/- Smp Err)        |         |
| 215 <b>-215-</b> 215 | 12.4    |

| Instructional Area RIT Range                       |       |         |        |       |        |            |       |            |             |            |
|--|-------|---------|--------|-------|--------|------------|-------|------------|-------------|------------|
| Writing: Plan, Organize, Develop, Revise, Research | 0.400 | 000/    | 4 0 40 | 0.407 | 4 = 40 |            |       | 100/       | 0=0         | 00/        |
|  | 2,198 | 29%<br> | 1,843  | 24%   | 1,513  | l 20%<br>l | 1,407 | l 18%<br>l | 653 l       | l 9%<br>l  |
| Language: Understand, Edit for Grammar, Usage      |       |         |        |       |        |            |       |            |             |            |
|  | 2,062 | 27%<br> | 1,657  | 22%   | 1,636  | 21%<br>    | 1,433 | 19%<br>    | 826         | l 11%<br>l |
| Language: Understand, Edit Mechanics               |       |         |        |       |        |            |       |            |             |            |
|  | 1,747 | 23%<br> | 1,503  | 20%   | 1,543  | l 20%<br>l | 1,652 | 22%<br>    | 1,169  <br> | l 15%<br>l |

| 214- <b>214</b> -215 | 12.8 |
|----------------------|------|
| 214- <b>215</b> -215 | 15.3 |
| 217- <b>217</b> -217 | 15.6 |

### **Explanatory Notes**

Due to statistical unreliability, summary data for groups of less than 10 are not shown.



Spring 2022-2023 Term: Network: Alaska DEED

Weeks of Instruction:

Norms Reference Data: 2020 Norms 32 (Spring 2023)

None

**Grouping: Small Group Display:** 

No

Math: Math K-12

State Growth: Math 6+ AK 2012\_TB-677\_v1 / AK Content Standards: 2012

| Summary   |       |
|---|-------|
| Total Number of Students With Valid Growth Scores | 6,846 |
| Mean RIT Score                                    | 228.7 |
| Standard Deviation                                | 16.3  |
| Network Grade-Level Mean RIT                      | 228.7 |
| Students At or Above Network Grade-Level Mean RIT | 3,184 |
| Grade-Level Mean RIT                              | 230.0 |
| Students At or Above Grade-Level Mean RIT         | 3,032 |

|  | L<br>%ile | .o<br>< 21                |       | Avg<br>21-40               | Av<br>%ile | vg<br>41-60 |       | Avg<br>61-80              | H<br>%ile | li<br>> 80 |
|--|-----------|---------------------------|-------|----------------------------|------------|-------------|-------|---------------------------|-----------|------------|
| Overall Performance  | count     | %                         | count | %                          | count      | %           | count | %                         | count     | %          |
| State Growth: Math 6+ AK 2012_TB-677_v1 / AK Content Standards: 2012 | 1,075     | l<br>  <sub>16%</sub><br> | 2,061 | l<br>I <sub>30%</sub><br>I | 1,497      | 22%         | 1,310 | l<br>  <sub>19%</sub><br> | 903       | 13%        |

| Mean RIT<br>Score    | Std Dev |
|----------------------|---------|
| (+/- Smp Err)        |         |
| 229 <b>-229</b> -229 | 16.3    |

| Instructional Area RIT Range        |       |            |       |            |       |            |       |            |       |            |
|-------------------------------------|-------|------------|-------|------------|-------|------------|-------|------------|-------|------------|
| Operations and Algebraic Thinking   | 220   | F0/        | 2.002 | 400/       | 4.500 | L 000/     | 4 000 | 400/       | 000   | 400/       |
|                                     | 336   | 5%<br>     | 2,883 | 42%<br>    | 1,583 | l 23%<br>l | 1,208 | 18%        | 836   | l 12%<br>l |
| The Real and Complex Number Systems | 4.500 | 000/       | 4 000 | 070/       | 4.070 | 100/       | 4.400 | 470/       | 000   | 450/       |
|                                     | 1,592 | l 23%<br>l | 1,822 | l 27%<br>l | 1,276 | 19%        | 1,163 | l 17%<br>l | 993   | l 15%<br>l |
| Geometry                            |       | 000/       | 4.070 | 100/       | 4.000 |            | 4 000 | 000/       | 4.040 | 400/       |
|                                     | 1,492 | 22%<br>    | 1,273 | 19%<br>    | 1,369 | l 20%<br>l | 1,393 | l 20%<br>l | 1,319 | l 19%<br>l |
| Statistics and Probability          | 4 405 | 040/       | 4 500 | 000/       | 4 440 | 0.40/      | 4 500 | 000/       | 0.47  | 4.40/      |
|                                     | 1,435 | 21%<br>    | 1,509 | 22%<br>    | 1,416 | l 21%<br>l | 1,539 | 22%<br>    | 947   | l 14%      |

| 229 <b>-230</b> -230 | 13.9 |
|----------------------|------|
| 226- <b>227</b> -227 | 20.4 |
| 230 <b>-230</b> -230 | 22.0 |
| 227- <b>228-</b> 228 | 19.5 |

### **Explanatory Notes**

Due to statistical unreliability, summary data for groups of less than 10 are not shown.



Term: Spring 2022-2023 Network: Alaska DEED

Weeks of Instruction:

Norms Reference Data: 2020 Norms 32 (Spring 2023)

**Grouping:** 

**Small Group Display:** 

None

No

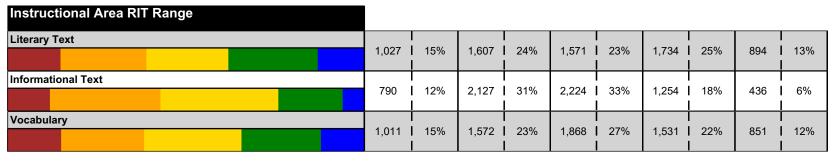
# Language Arts: Reading

State Growth: Reading 6+ AK 2012 V2\_TB-670\_v1 / AK Content Standards: 2012

| Summary   |       |
|---|-------|
| Total Number of Students With Valid Growth Scores | 6,833 |
| Mean RIT Score                                    | 220.0 |
| Standard Deviation                                | 12.1  |
| Network Grade-Level Mean RIT                      | 219.9 |
| Students At or Above Network Grade-Level Mean RIT | 3,491 |
| Grade-Level Mean RIT                              | 221.4 |
| Students At or Above Grade-Level Mean RIT         | 3,040 |

|  | L<br>%ile |                      |       | Avg<br>21-40          | Av<br>%ile | •                     | Hi <i>A</i><br>%ile ( |                       | H<br>%ile |     |
|--|-----------|----------------------|-------|-----------------------|------------|-----------------------|-----------------------|-----------------------|-----------|-----|
| Overall Performance  | count     | %                    | count | %                     | count      | %                     | count                 | %                     | count     | %   |
| State Growth: Reading 6+ AK 2012 V2_TB-670_v1 / AK Content Standards: 2012 | 822       | l<br>1 <sub>2%</sub> | 1.888 | l<br>I <sub>28%</sub> | 2.087      | l<br>I <sub>31%</sub> | 1,470                 | l<br>I <sub>22%</sub> | 566       | 8%  |
|  | 022       | 1270                 | 1,000 | 2070                  | 2,007      | 0170                  | 1,470                 | 22.70                 | ļ         | 070 |

| Mean RIT<br>Score    | Std Dev |
|----------------------|---------|
| (+/- Smp Err)        |         |
| 220 <b>-220</b> -220 | 12.1    |



| 221- <b>221</b> -221 | 15.3 |
|----------------------|------|
| 219- <b>219</b> -219 | 12.2 |
| 221- <b>221</b> -221 | 15.5 |

### **Explanatory Notes**

Due to statistical unreliability, summary data for groups of less than 10 are not shown.



Term: Network: Alaska DEED

Spring 2022-2023

Norms Reference Data: 2020 Norms

32 (Spring 2023)

Weeks of Instruction: **Grouping:** 

**Small Group Display:** 

None No

# Language Arts: Language Usage

State Growth: Language 2-12 AK 2012\_TB-670\_v1 / AK Content Standards: 2012

| Summary   |       |
|---|-------|
| Total Number of Students With Valid Growth Scores | 6,865 |
| Mean RIT Score                                    | 216.9 |
| Standard Deviation                                | 13.2  |
| Network Grade-Level Mean RIT                      | 216.9 |
| Students At or Above Network Grade-Level Mean RIT | 3,385 |
| Grade-Level Mean RIT                              | 219.0 |
| Students At or Above Grade-Level Mean RIT         | 3,037 |

|  | L<br>%ile |      | Lo <i>l</i><br>%ile | Avg<br>21-40 | Av<br>%ile |      | Hi <i>A</i><br>%ile ( | lvg<br>61-80          | H<br>%ile |      |
|--|-----------|------|---------------------|--------------|------------|------|-----------------------|-----------------------|-----------|------|
| Overall Performance  | count     | %    | count               | %            | count      | %    | count                 | %                     | count     | %    |
| State Growth: Language 2-12 AK 2012_TB-670_v1 / AK Content Standards: 2012 | 1,456     | 21%  | 1.835               | 27%          | 1.387      | 20%  | 1,320                 | l<br>l <sub>19%</sub> | 867       | 13%  |
|  | 1,400     | 2170 | 1,000               | 2170         | 1,007      | 2070 | 1,020                 |                       |           | 1070 |

| Mean RIT<br>Score    | Std Dev |
|----------------------|---------|
| (+/- Smp Err)        |         |
| 217 <b>-217-</b> 217 | 13.2    |

| Instructional Area RIT Range                       |       |         |       |         |       |            |             |            |       |                          |
|--|-------|---------|-------|---------|-------|------------|-------------|------------|-------|--------------------------|
| Writing: Plan, Organize, Develop, Revise, Research |       |         |       |         |       |            |             |            |       |                          |
|  | 1,476 | 22%<br> | 1,825 | 27%<br> | 1,379 | l 20%<br>l | 1,266       | l 18%<br>l | 919   | l 13%<br>l               |
| Language: Understand, Edit for Grammar, Usage      |       |         |       |         |       |            |             |            |       |                          |
|  | 1,962 | 29%<br> | 1,411 | 21%<br> | 1,339 | l 20%<br>l | 1,213       | 18%<br>    | 940   | l 14%<br>l               |
| Language: Understand, Edit Mechanics               |       |         |       |         |       |            |             |            |       |                          |
|  | 1,298 | 19%<br> | 1,390 | 20%<br> | 1,709 | l 25%<br>l | 1,428  <br> | 21%<br>    | 1,040 | <b>l</b> 15%<br><b>l</b> |

| 217- <b>217</b> -217 | 14.4 |
|----------------------|------|
| 215 <b>-215</b> -215 | 17.1 |
| 218 <b>-219</b> -219 | 15.0 |

## **Explanatory Notes**

Due to statistical unreliability, summary data for groups of less than 10 are not shown.